

Options and Accessories



Turn Signals



Locking Glove Box



Heavy-Duty Bumper/
West Coast Mirror



Wheel Covers



Heavy-Duty
Batteries



Battery Warning
Indicator



Certified ROPS
Cab Enclosure



Fuel Gauge
and Hour Meter



Custom Van Box



Canopy Top
White



Electric Bed Lift



Fold-Down
Windshield



Trailer Hitch



Safety Strobe Light



2-Inch Rear
Receiver Hitch



Pintle Hitch



Cab Heater



Swisher Dump Cart



Toolbox



Stake-Side Kit

Club Car

CARRYALL 6
UTILITY VEHICLE



Value Packages

	Heavy-Duty Bumper	Headlights	Trailer Hitch	Hour Meter*	Differential Guard	Radio/ Beverage Holder	Cargo Box**	Extra- Traction Rear Tires	8.5-Inch Premium Tread Front Tires
Carryall 6 Electric	Standard	Standard	✓	✓	✓	✓	✓	✓	✓
Carryall 6 Gasoline	Standard	Standard	✓	Standard	✓	✓	✓	✓	✓

* Fuel Gauge/Hour Meter is standard on all gas vehicles listed.

** Priced separately from base vehicle.

Club Car supports only the safe and legal use of our products. To reduce the risk of injury, always operate and travel within these vehicles in a safe, lawful and conscientious manner. The vehicles referenced herein are designed and manufactured for off-road use only. As such, they do not conform to Federal Motor Vehicle Safety Standards for automobiles or Low Speed on-road motor Vehicles. For further information on these products (including a full description of the Limited Warranty), please review the applicable owner's manual or contact Club Car, Inc.



Ingersoll Rand is a global diversified firm providing products, services and solutions to enhance the quality and comfort of air in homes and buildings, transport and protect food and perishables, secure homes and commercial properties, and increase industrial productivity and efficiency. Driven by a 100-year-old tradition of technological innovation, we enable our customers to create progress and a positive impact in their world.

1.800.CLUBCAR • +1 706.863.3000

www.clubcar.com www.ingersollrand.com





Stepping up with more load capacity and amenities, the Carryall 6 enables you to expand your hauling capabilities and handle awkward-sized items with ease. With a cargo bed almost 6 feet long, you'll be sure to have an ample amount of cargo space –



helping you get your job done more efficiently. The Carryall 6 comes with standard headlights, taillights and a horn, features you'll find very beneficial.



Features

Club Car's exclusive IQ Plus System™ electric or 11.5 hp gas engine



Large cargo bed capacity, nearly 6 ft (179.1 cm) long



Rugged, rustproof aluminum frame, chassis and cargo box



Self-adjusting rack & pinion steering





ArmorFlex® front body for fade-resistant color



Standard Color: Dark Gray



Optional Colors: Beige, Gray, Green, White, Classic Blue, Red, Black and Burgundy



6-ply, premium tread tires




Smooth, independent front and semi-independent rear suspension

Additional Features

- Maximum speed of 17 mph (27.3 kph) (Electric vehicles only)
- 1,500 lb (681 kg) total vehicle capacity
- 11.5 hp @ 3,600 rpm exceeds SAE J1940 Performance Standards
- Ergonomic dash mount shifter
- Side fuel fill
- Redesigned hip restraint for maximum styling and comfort
- Headlights, taillights, brakelights and horn
- Four-wheel, mechanical drum brakes

Specifications

	Carryall 6 Electric <small>with exclusive IQ Plus System</small>	 Carryall 6 Gasoline
POWER SUPPLY	Engine	N/A
	Drive Motor	48-volt Shunt/Sepex
	Horsepower	3.7 @ 3,400 rpm (continuous) 21.0 @ 2,000 rpm (peak)
	Governor	N/A
	Governed RPM	N/A
	Ignition	N/A
	Drive Unit	12.3:1 direct-drive axle, double-reduction helical gear
	Electrical System	48-volt
	Batteries	Eight 6-volt, Standard: T105 = 115 min @ 75 amps; Heavy Duty: T145 = 145 min @ 75amps
	Charger	Onboard with reel, automatic, computer-controlled 48-volt DC, 17 amp, UL and CUL listed; International CE marked available
STEERING/ SUSPENSION	Controller	500 amp Solid State
	Steering	Self-adjusting rack & pinion
	Front Suspension	Independent leaf spring w/dual hydraulic shocks
	Rear Suspension	Leaf springs w/dual hydraulic shocks
	Brakes	Four-wheel, mechanical drum
	Park Brake	Foot-operated, multi-lock
FRAME/CHASSIS	Stabilizer Bar	No
	Frame/Chassis	Aluminum I-Beam
	Front Body	ArmorFlex®
	Rear Body	All aluminum
	Body Finish	Matching paint over molded-in color
	Light Package	Std. light package
	Trailer Hitch	Optional
	Front Tires	18 x 6.50-8, 6-ply rated, Premium tread
	Rear Tires	18 x 6.50-8, 6-ply rated, Premium tread
	Instrumentation	Battery capacity indicator, battery warning light
DIMENSIONS	Cargo Box Size	70.5" x 45.1" x 9.3" (17.1 ft³) 179.1 cm x 114.6 cm x 23.5 cm
	Flat Bed Size	67.6" x 44.2" (171.8 cm x 112.2 cm)
	Bed Height	27.0" (68.6 cm)
	Bed Capacity	1,000 lb (499.4 kg)
	Total Vehicle Capacity	1,500 lb (681.0 kg)
	Overall Length	134.0" (340.4 cm)
	Overall Width	49.3" (125.2cm)
	Overall Height	48.0" (121.9 cm)
	Wheelbase	98.5" (250.2 cm)
	Ground Clearance Under Differential	4.5" (11.4 cm)
	Fuel Tank Capacity	N/A
	Tread	34.5"/38.5" (87.6 cm/97.8 cm)
	Dry Weight Less Batteries	743 lb (337.3 kg)
	Speed Range	5-17 mph (8-27.3 kph)
	Outside Clearance Circle	24.7 ft (7.5 m) dia.
	Turning Radius	12.0 ft (3.7 m)
	Intersecting Aisle Radius	90.0" (228.6 cm)
	Vehicle Warranty	2-year limited/4-year batteries*

*4-year, limited battery warranty for electric vehicles **Exceeds SAE J1940 Performance Standards