


SKINCOllection

SPL-AA



The photovoltaic tiles from System Photonics were designed for the construction of photovoltaic ventilated facades, thus exploiting the aesthetic and functional characteristics of this building technique. These are elegant, robust and reliable products, made to enhance the concept of "functional skin" which is central to modern architectural principles.

Architectural integration

System Photonics photovoltaic tiles, by virtue of their elegant appearance, the absence of the aluminum frame, and their strength, are ideal for architectural integration. The availability of 13 colors and of passive tiles manufactured in the same size and with the same ceramic material, allows implementations that would have been unthinkable up to now.

Technological innovation

The use of a thin 3mm thick ceramic sheet as a back-sheet and the use of an encapsulant 5 times harder and 100 times stronger than those commonly used (EVA, PVB) are examples of the innovative drive of System Photonics, and make the product unique on the market.

Reliability without Compromise

Because of the care taken in our highly automated manufacturing process, the choice of quality highly recyclable materials such as ceramic, the use of the innovative encapsulant PV5316, and the desire to develop partnership only with suppliers with a strong track record in photovoltaics, we were able to develop a product that enters the market with a 25-year power performance warranty and a 10 year warranty for manufacturing defects.



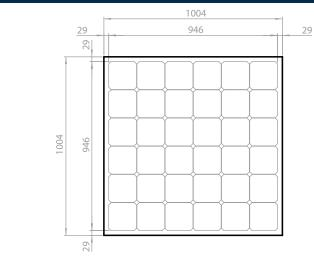
System Photonics SpA has created the first ever photovoltaic system that can be perfectly integrated in the architecture and that combines the versatility of a ceramic sheet with the new generation of photovoltaic modules, bringing design to the forefront. This exclusive system, based on cutting edge technology, combines both aesthetics and functionality.

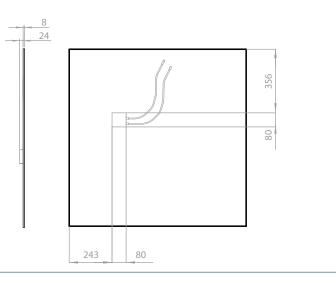
Benefits

| Electrical characteristics | The following were measured in standard test conditions (STC) with radiation at 1000W/m2, an air mass of AM 1.5 and cell temperature at 25°C | | | |
|----------------------------|--|------|--|-------------|
| | | | SPL- AA 135 | SPL- AA 140 |
| Rated power (+/- 3%) | | Pnom | I 35W | 140W |
| Open circuit voltage | | Voc | 23.I V | 23.IV |
| Short-circuit current | | lsc | 8.13 A | 8.14 A |
| Voltage at max power | | Vmp | 17.54∨ | I8.09∨ |
| Current at max power | | Imp | 7.70 A | 7.76 A |
| Max reverse current | | | 12 A | |
| Max system voltage | | IEC | 1000 V | |
| Operating temperature | | IEC | Between -40°F and +185°F (-40°C and +85°C) | |
| Temperature coefficients | Power | Pmp | -0.47 % / K | |
| | Voltage | Voc | -0.36 % / K | |
| | Current | lsc | +0.03 % / K | |
| | NOCT* | | 44.5 °C | |

*Typical value measured with Black backsheet

Dimensions

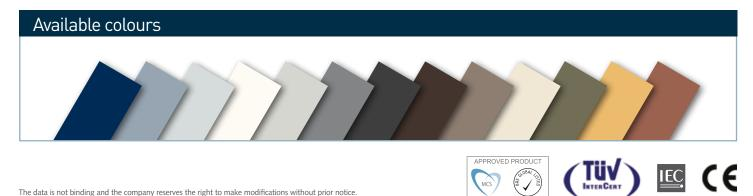




rscadv.it

| Mechanical data | | | | |
|-----------------|--------|---|--|--|
| Cells | Туре | Single-crystal silicon | | |
| | Number | 36 cells (6 × 6) | | |
| Front cover | | 0,125" (3.2 mm) tempered glass | | |
| Junction box | | IP-65 with 2 bypass diodes | | |
| Outlet cables | | Cable length: 39" (1000 mm) / MC4 connectors | | |
| Dimensions | | 1004 mm x 1004 mm x 8 mm - height of the junction box 22 mm | | |
| Weight | | 38,14 lb (17,3 kg) | | |
| Max load | | Certified 5400 Pascal (112 lb/sq.ft.) Tested up to 700 kg/m² (143 lb/sq.ft.) | | |

| Warranties and Certifications | | | |
|-------------------------------|--------------------------|--|--|
| Warranty | 25-year power warranty | | |
| | 10-year product warranty | | |
| Certifications | IEC 61215 | | |
| | IEC 61730 (safety test) | | |
| | Protection class II | | |
| | CE | | |



The data is not binding and the company reserves the right to make modifications without prior notice.